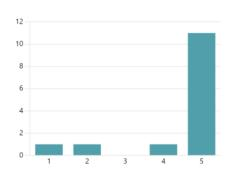
### October 2023 SEND Parent/Carer Survey

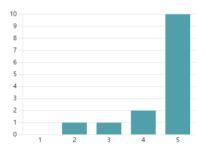
## My child feels happy in school:

4.43 Average Rating



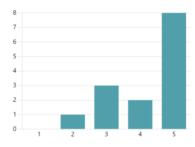
## My child feels safe in school:

4.50 Average Rating



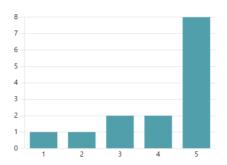
## The school makes me aware of the provision in place to support my child:

4.21 Average Rating



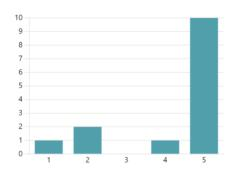
# I believe the school gives my child the support needed for them to achieve:

4.07 Average Rating



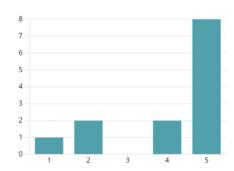
## The school show high expectations for my child:

4.21 Average Rating



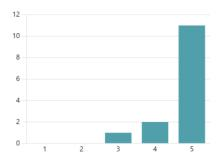
## The school lets me know how well my child is doing:

4.08 Average Rating



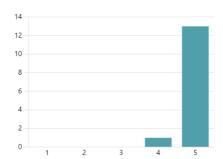
### My child accesses a broad curriculum and full range of subjects:

4.71 Average Rating



### My child can access clubs and trips:

4.93 Average Rating



#### **Actions for Newport CE Junior:**

\*To ensure parents/carers feel they know in detail how well their child is doing: offer drop in sessions for explanation of the data including with provision maps and longer meetings with teachers.

\*Ask SEND parents/carers through further forums such as SEND coffee afternoons what the school could do further to meet the needs of pupils for them to achieve.